
NINTENDO



[0105/UK4/NTR]

This seal is your assurance that Nintendo has reviewed this product and that it has met our standards for excellence in workmanship, reliability and entertainment value. Always look for this seal when buying games and accessories to ensure complete compatibility with your Nintendo Product.



Thank you for selecting the WARIOWARETM: TOUCHED! Game Card for the Nintendo DSTM system.

IMPORTANT: Please carefully read the separate Health and Safety Precautions Booklet included with this product before using your Nintendo DS, Game Card, Game Pak or accessory. The booklet contains important health and safety information. Please read this instruction booklet thoroughly to ensure maximum enjoyment of your new game. It also contains important warranty and hotline information. Always save this book for future reference.

VIKTIGTI Läs noga igenom det separata hälso- och säkerhetsinformationshäftet som medföljer produkten innan du använder Nintendo DS-systemet, Nintendo DS-kort, spelkassetter eller tillbehör. Häftet innehåller viktig hälso- och säkerhetsinformation. Läs igenom den här instruktionsboken noga, så fär du mesta möjliga nöje av ditt nya spel. Instruktionsboken innehåller också viktig information om telefonsupport. Spara alltid instruktionsboken för framtida bruk.

VIGTIGT: Læs grundigt hæftet om helbreds- og sikkerhedsforanstaltninger der er vedlagt produktet separat før du bruger din Nintendo DS, spilkort, spillekassette eller tillbehør. Hæftet indeholder vigtige helbreds- og sikkerheds- oplysninger. Vi beder dig læse denne instruktionsbog grundigt igennem, så du får så meget som uligt ud af dit nye spil. Den indeholder også vigtige oplysninger om hotline. Gem denne instruktionsbog til senere reference.

TÄRKEÄÄ: Lue tuotteen mukana toimitettu terveys- ja turvaopas huolellisesti ennen Nintendo DS:n, pelikortin, pelikasetin tal lisälaliteen käyttöä. Oppaassa on tärkeitä terveys- ja turvaohjeita. Lue tämä käyttöohje huolellisesti, jotta uutta peliä on mahdollisimman mukava pelata. Ohjeessa on myös tärkeää tietoa käyttötuesta. Säilytä tämä ohje myöhempää käyttöä varten.

This Game Card will work only with the Nintendo DS system.

Det här DS-kortet fungerar endast med Nintendo DS-systemet.

Dette spilkort vil kun fungere sammen med Nintendo DS systemet.

Tämä pelikortti toimii vain Nintendo DS -järjestelmässä.

© 2004 - 2005 NINTENDO.

CO-DEVELOPED BY INTELLIGENT SYSTEMS. ALL RIGHTS, INCLUDING THE COPYRIGHTS OF GAME, SCENARIO, MUSIC AND PROGRAM, RESERVED BY NINTENDO. TM, ® AND THE NINTENDO DS LOGO ARE TRADEMARKS OF NINTENDO.

© 2005 NINTENDO.

CONTENTS

English	•	•	•	•	•	•	•	•	•	•	•	•	•	•	•	•	4
Svenska	•	•	•	•	•	•	•	•	•	•	•	•	•	•	•	•	34
Dansk .	•	•	•	•	•	•	•	•	•	•	•	•	•	•	•	•	62
Suomi .																	90

WA HAH HAH!

I'm filthy, dirty, gut-churningly rich!!! It's all thanks to WarioWare, Inc.'s success! That still hasn't stopped me from swiping stuff. Just the other day, I pilfered a couple of portable game systems! Well, then I fell and dropped them down a manhole. This old guy popped out and asked me if I'd dropped those two systems or this other system I'd never seen before. I lied and took them both!



ARRRGGG!

How do I work this thing?! It's got two screens! Wait... I can use this weird little stick on the screen to play! This is actually fun! I've got it — I'll trick people to make me a bunch of microgames for free and then I'll sell 'em to the masses. With two screens, I'll make twice as much money! KER-CHING!

TOUCH IT!

The screen, that is! Grab a Nintendo DS Stylus and poke, rub and slash the screen to play my glorious microgames! If you see a kitty, poke it! If you see a genie lamp, rub it! It's so easy, even a chump could figure it out – I'm a GENIUS!!!

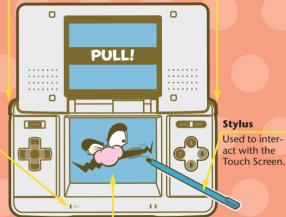




HERE'S HOW TO PLAY!

L Button/R Button

Fast-forward through scrolling messages.



MicrophoneBlow into this

Blow into this thing to play Mike's microgames!

Touch Screen

This is where the magic happens. Touch it with the stylus to play microgames.

Pause

Press START or press Up on the + Control Pad to pause the game. You never know when you'll need to take a second to extract a nose nugget!

KNOCK IT OFF!

Get your grubby hands off the Touch Screen! Whaddya think the stylus is for?! USE IT!

Quit bangin' on the Touch Screen! Unless you wanna break it... If so, go right ahead!

Stop touching the top screen. IT WON'T WORK!

Sleep

When you want to take a break to scoff some tacos or something, just shut the Nintendo DS™ and it'll take a nap! To wake it up, just open it up again and you can pick up where you left off!







HI, I'M MONA!

Wario got a little overexcited and had to take a breather! It's a good thing, too – he has a tendency to spray it, not say it! I'm taking over from here!



Whoa there! Before you can play, make sure your Nintendo DS is turned off. Then, pop in the WARIOWARE™: TOUCHED! Game Card. When you turn the POWER on, you'll see the **Health and Safety Screen** pictured over there on the left. Tap on the Touch Screen to get to the **Nintendo DS Menu Screen**.

Hold the POWER Button down to shut down your Nintendo DS.



Go ahead and touch the WARIOWARE: TOUCHED! NINTENDO Panel on the **Nintendo DS Menu Screen**. After a short intro movie, you'll be at the **Title Screen**.

If you keep your Nintendo DS system set to **Auto Mode**, you can skip this last step. For more info, please refer to the Nintendo DS Instruction Booklet.



When you get to the **Title Screen**, tap START on the Touch Screen.

The in-game language depends on the one that is set on the console. In this game you can choose between five different languages: English, German, French, Spanish and Italian. If your Nintendo DS system is already set to one of them, the same language will be displayed in the game. If your Nintendo DS system is set to another language, the in-game default language will be English. You can change the in-game language by changing the language setting of your console. For further instructions about how to change language settings please refer to the Nintendo DS Instruction Booklet







You're almost ready to play, but first you've got to tell the game whether you're RIGHTor LEFT-handed. The way you play the game depends on your answer, so don't try to be sneaky and pick the wrong hand!



Once you've decided, tap OK!



The first time you play, you'll get to jam with Wario's weird microgames! Finish that and you'll end up back at the main Games Area.



As soon as you get back, a cab will drive by and drop off some more people for you to play with. Just tap a character and then START to play their stage!

MENUS

CAMES

This is the Games Area – you can play each character's microgame stage here. Everybody's microgames are played differently!



Store your souvenirs here in the Tov Room!



OPTIONS

If you want to change your game options or watch an epiloque movie, tap the OPTIONS icon! You can also erase your game data, but be careful: if you choose to erase your data, you'll lose all vour progress forever! Remember that the game saves your progress automatically.



ALBUM

With the Album, you can pick a microgame that you've played before and try beating your best score. Play and practise any game you've already played as many times as you want.

ARRANGE

As you finish stages and more characters get dropped off, the main Games Area will get pretty crowded. If people start to wander off, tap the ARRANGE icon to get them back in line!



SOUVENIRS

You'll earn a fun and weird souvenir each time you beat a boss stage or complete an Album, but you never know which one you'll get. If you see Orbulon's Oinker flash, give it a tap!



Tap a souvenir to play with it!

TOY ROOM

The Toy Room solves all your souvenir storage needs – just tap a souvenir to play with it! Remember that you can move souvenirs between the Toy Room and the Games Area anytime you want.



Tap the MOVE icon while you're in a Toy Room...







MONA

My CUTE CUTS are easy to play: just make quick slices across the screen. Simple, right? It's a lot like jamming on a bass!



CUTE CUTS



HEY, I'M BACK!

I may work as a pizza-delivery diva by day, but I also play the bass in the hardest-rockin' band in the city – Mona and THE PORK LOINS! Our first gig is today at the famous HAWT HOUSE! Come check us out... we're going to, like, totally ROCK!

JIMMYT

ro!

If you thought I had some wicked dance moves, my family will blow your mind. Trust me, you DO NOT wanna throw down with my family in a Disco Dance Off!

DANCE CLUB



In my microgames, all you gotta do is rub the Touch Screen the right way!

15

We're not just ninjas – we're also the stars of Mystical Ninja Elementary's upcoming school play!

We have to learn our lines! Oh, and we can't forget to practise throwing stars and disappearing in a cloud of smoke!



To beat our microgames, you have to scribble or draw long lines on the Touch Screen! They're pretty fun: you get to saw stuff in half, draw moustaches and paint fingernails!



NINJA SCRIBBLE



WHAT'S UP?

People call me Red. Well, at least my friend Ashley does. She's a pretty wicked sorcerer. We live in this big creepy mansion. While Ashley's brewing up potions and studying spells, I spend most of my time hanging out, collecting ingredients for Ashley and poking stuff with my pitchfork.



TOTAL DRAG

In Ashley's microgames, you've usually got to grab something and slide it somewhere. You'd better do it fast, or Ashley will freak out on you! I'm not even kidding.



ALL YOU HAVE TO DO IS DRAG STUFF AROUND. EVEN YOU CAN DO THAT.





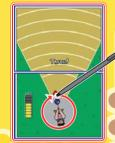
DR. CRYGOR

MY LABOUR OF MECHANICAL LOVE IS FINALLY COMPLETE!

I call it the "Tri-phonic Undulating Nanobot Automaton", or TUNA! With my brilliant TUNA, I can transform an apple core back to its original deliciousness!

I have hypothesised that TUNA will allow me to live for at least another 437 years, during which time I can experiment continuously... while travelling in my flying car... in space.

Use the wonders of centrifugal force to triumph over my scientifically challenging microgames! Simply plant your stylus firmly on the Touch Screen and spin and rotate it with vigour!



SLIGHTLY UNSCREWED

I am Mike. My highly advanced karaoke software was designed to keep the party bumping, but all I do is clean Dr. Crygor's laboratory. I was built to ROCK THE MIC, not ROCK THE MOPI

Urge to host... party... overpowering system...

Head microphones are go!

CD, vinyl, tape and 8-track players are fully operational!

to win my microgames!



MIC ROCKING









WARIO-MAN

Stouter than an iron burrito... Studlier than a snow tyre... Faster than a galloping mule! He is... er... I am...

WAAAAAAAAAAAAAARIO-MAN!

What?! You want me to help you cross the street?! Bwaaaah! Do I wear shiny armour? Do I ride a white stallion? You're barking up the wrong fire hydrant, old lady!

SUPER ZERO

You never know what kind of touch technique you'll have to use in my bold and spicy SUPER ZERO mix!



My game is a smash hit! This shouldn't surprise anyone – it's the brainchild of me, the greatest video game designer in the history of everything! So, all that money the game is making is MINE MINE MINE! But everyone is conniving against me, saying, "We designed your microgames! We want to get paid!" AARGH! They didn't do SQUAT! They're not gonna get anything! WHA?! HEY, quit doodling on my gorgeous, yet manly, face!!!







CAN YOU FIND THE DIFFERENCES?

This is my fam!





